

Metrik 1.0 Bowl & drainer





Fitting type: Inset

Sink handing: Left hand drainer

Finish style: Brushed steel

- Min. base unit (bowl, tap & overflow only): 450 mm
- Packaged size L x W x D: 985 x 615 x 305mm
- Supplied boxed or sleeved: Boxed
- Boxed weight: 13.48 kg
- Sink only weight: 7.12 kg

- Thick gauge 18/10 stainless steel construction throughout
- Hand finished quality
- Uber square rectilinear styling
- Smooth lined luxury Orbit waste supplied as standard
- Premium quality handed design

Included parts:



1 x AX1001 (m) 90mm (1.5") Orbit manual basket strainer waste - short bolt



1 x AX1006 (m) Rectangular overflow pipework



1 x AX1008 (m) 1.0 Bowl pipework



1 x AX4006 (m)
Fitting & care instructions & data sheet
- st/st inset rotating clip



12 x AX1021 (m) Rotating fixing clip



1 x AX1023 (m) Inset self adhesive foam sealing strip, 3.0 meters

Recommended accessories:



1 x AX1011 Tap stabilising bracket



1 x AX1500 Metrik 1/2 bowl colander



 $1 \times AX2501$ Silicone drainer mat 330 x 390mm



1 x AX3004 Bowl mat 308 x 371 R5



1 x AX2018 Glass Chopping Board 471x264mm (366) - Black Gloss



1 x AX2502 or AX2503 High & Dry drainer rack - Green & grey or White & grey

Care instructions:

Sink materials & workmanship 10 years.

Materials and workmanship warranty summary:

- Waste kits 1 year.
- Connecting pipework 1 year.
- Clean the products regularly using soapy water and a non abrasive cloth, regular cleaning will prevent the build up of lime scale and dirt.
- Avoid contact with corrosive or abrasive substances.
- After cleaning rinse thoroughly with clean water then dry.
- For more detail see supplied booklet or www.abodedesigns.co.uk

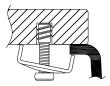
All accessories can be purchased directly from www.abode-shop.co.uk or phone 01226 283434





*Important, fabricator / installer notes for undermount & flushmount sinks:

The cut out size indicated is aligned with outside edge of the bowl top radius (see example below).



You should confirm with your client if the worksurface cutout is to be cut flush, inside or outside this suggested perimeter shape & size.

If you create the cutout smaller or larger than the indicated size then the fit of the accessories may be affected and should be physically checked.

General:

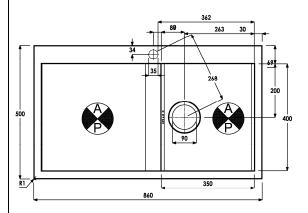
All details are provided in good faith but do not include the tolerances of the material or manufacturing process.

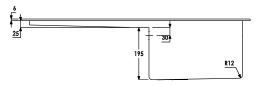
We request that a test cutout is made in scrap timber and checked against the actual sink to be installed before committing to cutting the final worksurface.

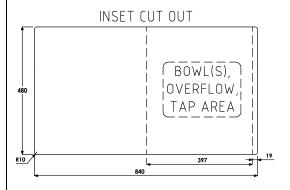
Abode can not accept liability for problems or costs incurred by failure to follow this request.

Note: the dimensions on ceramic fireclay products are subject to wider tolerances due to the nature of this natural material and the firing process.

CAD cutout files can be downloaded from www.abodedesigns.co.uk







Adittional notes:

Overall product size: 860 x 500 x 226 corner radius 1mm

Taphole(s) detail: 1 x Ø 35mm, precut

Compatability with large square taps: No known incompatibilities

Wastehole(s) detail (mm): 90 / N/A / N/A (nb. 90mm wastes accept a waste disposal unit)

Min. base unit (refers to space required for bowl, tap and overflow only): fits 450mm carcass

Min. Recessed fitting width: required (bowl(s), tap and overflow: 397mm

*Worktop cut out size: 840x480 corner radius 10mm, for .DXF cut files please see www.abode.eu

Min. & Max worktop depth or clip depth reach range: 25 - 40mm Fitting temple supplied? No, use cut out instructions as supplied

Dishwasher under drainer? Distance from top of worktop to underside of the drainer 25mm

Bowl details: (sizes in mm unless specified otherwise)

Bowl 1 (typically main bowl):

Bowl 1 size L x W x D (mm): $350 \times 400 \times 195$

Bowl 1 construction: Welded, 1.00mm

Bowl 1 floor radius (mm): 12

Bowl 1 Wastehole diameter (mm): 90

Bowl 1 overflow: Slotted, barcode pattern

Bowl 1 texture: Brushed stainless

Bowl 1 apx. volume (litres): 21.00

Bowl 2 (typically $\frac{1}{2}$ or $\frac{3}{4}$ bowl):

Bowl 2 size L x W x D (mm): $N/A \times N/A \times N/A$

Bowl 2 construction: N/A, N/Amm

Bowl 2 floor radius (mm): N/A Bowl 2 Wastehole diameter (mm): N/A

Bowl 2 overflow: N/A

Bowl 2 texture: N/A

Bowl 2 apx. volume (litres): N/A

Bowl 3:

Bowl 3 size L x W x D (mm): $N/A \times N/A \times N/A$

Product order code: (AW5024)

Bowl 3 construction: N/A, N/Amm

Bowl 3 floor radius (mm): N/A

Bowl 3 Wastehole diameter (mm): N/A

Bowl 3 overflow: N/A Bowl 3 texture: N/A

Bowl 3 apx. volume (litres): N/A