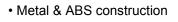


Cento



# Product features:



- Single lever control for effortless single handed control
- Minimalist planate design form
- 1/4 turn lock on divertor to handheld showerhead



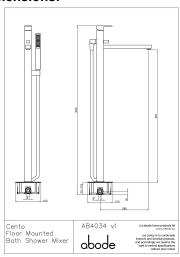
Packaged properties:

Box length (mm): 1150 Box depth(mm): 240
Box width(mm): 495 Boxed weight (Kg): TBC

Includes pop up waste?: No Additional comments:

ABS showerhead

## **Product dimensions:**



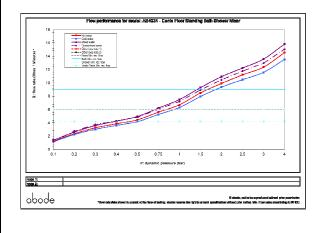
Product mounted where: Floor
 Recommended hole size: N/A mm

Overall Height / projection:
Exit reach:
Exit height:
Base size:
990 mm
285 mm
850 mm
150 mm

• Inlet centre distance(s): N/A mm

• Min. fitting depth required: 70-110 mm • Max. surface depth: N/A mm

## **Product flow characteristics:**



• Min / Max water pressure (bar): 1.50\* / 5.50

\*Detailed minimum pressure requirements for this product: Bath 1.5, Shower 0.75 (bar)

- Part G max. mixed flow rate at 3 bar (I/m): 13.57
- Inlet connection type / length: Fixed / 100 mm
- $\bullet$  Inlet (plumbing connection) / outlet size: 1/2M / 1/2"M
- Product flow characteristics: Single flow Non return valve(s) supplied or position: No
- Aerator type: Neoperl, honeycomb light blue
- Control valve type: Single lever (35mm)
- Includes output diverter?: Yes
- Inlet meshed particle filters included: No
- Shower hose type / length: Smoothflex / 1.50 m

## Warranty Summary (full details available on request):

- Materials and workmanship defects warranted for 5 years
- Valves and working parts warranted for 5 years
   Surface warranty defects warranted for 1 year
- O-rings, hoses & gaskets warranted for 1 year

## Care instructions:

- Clean the mixers and showers regularly as required, using soap, do not use any other cleaners.
- Regular cleaning will prevent the build up of lime scale and dirt
- After cleaning rinse thoroughly with clean water to remove any cleaner residue
- Residues of liquid soaps, shampoos and shower foams can also cause damage, so rinse with clean water after using, avoid contact with any abrasives